


ABS2U THRU ABS10U

RoHS

Technical Data Data Sheet N1812, Rev. A

ABS2U THRU ABS10U

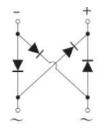
SINGLE PHASE 1.0AMP SURFACE MOUNT GLASS PASSIVATED BRIDGE RECTIFIER



Features

- Glass passivated die construction
- Low forward voltage drop
- High current capability
- High surge current capability
- Designed for surface mount application
- Plastic material-UL flammability 94V-0
- This is a Pb Free Device
- "-HF" suffix is for Halogen Free Device
- All SMC parts are traceable to the wafer lot
- Additional testing can be offered upon request

Circuit Diagram



Mechanical Data

- Case: SOPA-4, Molded plastic ABS
- Terminals: Plated leads solderable per MIL-STD-202, Method 208
- Polarity: as marked on case
- Mounting Position: Any

Maximum Ratings and Electrical Characteristics @TA=25°C unless otherwise specified

Single Phase half wave 60Hz, resistive or inductive load. For capacitive load current derate by 20%.

| Type Number | Symbol | ABS2U | ABS4U | ABS6U | ABS8U | ABS10U | Units |
|---|---|--------|--------|--------|--------|---------|-------|
| ABS2U-HF THRU ABS10U-HF Marking Code | | ABS2UH | ABS4UH | ABS6UH | ABS8UH | ABS10UH | Units |
| Peak Repetitive Reverse Voltage Working Peak Reverse Voltage DC Blocking Voltage | V _{RRM} V _{RWM} Vdc | 200 | 400 | 600 | 800 | 1000 | V |
| RMS Reverse Voltage | V _{RMS} | 140 | 280 | 420 | 560 | 700 | V |
| Maximum Average Rectified Output Current @T _A =30°C | I _(AV) | | | 1 | | | V |
| Non-Repetitive Peak Forward Surge Current 8.3ms Single half sine-wave superimposed on rated load (JEDEC Method) | I _{FSM} | 35 | | | А | | |

http://www.smc-diodes.com - sales@ smc-diodes.com •



ABS2U THRU ABS10U

RoHS 🗭

Electrical Characteristics@T_A=25°C unless otherwise specified

| Type Number | Symbol | ABS2U | ABS4U | ABS6U | ABS8U | ABS10U | Units |
|--|----------------|---------------------------|--------|--------|--------|---------|-------|
| ABS2U-HF THRU ABS10U-HF Marking Code | | ABS2UH | ABS4UH | ABS6UH | ABS8UH | ABS10UH | Units |
| Maximum Forward Voltage (per element) @I _F =1A V _F 1.1 | | | V | | | | |
| Maximum Peak Reverse Current $@T_A = 25^{\circ}C$ At Rated DC Blocking Voltage $@T_A = 125^{\circ}C$ | I _R | I _R 5.0 500 | | | μA | | |

* Pulse width < 300 μ s, duty cycle < 2%

Thermal-Mechanical Specifications@T_A=25°C unless otherwise specified

| Type Number | | ABS2U | ABS4U | ABS6U | ABS8U | ABS10U | Units |
|--|-----------------------------------|-------------|--------|--------|--------|---------|-------|
| ABS2U-HF THRU ABS10U-HF Marking Code | | ABS2UH | ABS4UH | ABS6UH | ABS8UH | ABS10UH | Units |
| Typical Thermal Resistance(Note 1) Reja RejL 25 | | | °C/W | | | | |
| Operating and Storage Temperature Range | T _J , T _{STG} | -55 to +150 | | °C | | | |

Note: 1. Thermal resistance form junction to ambient and junction to lead mounted on P.C.B. with 0.2X0.2"(5X5mm) copper pads.

Ratings and Characteristics Curves

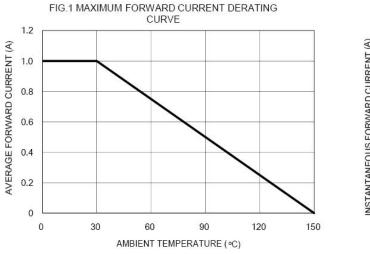
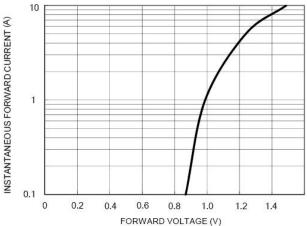


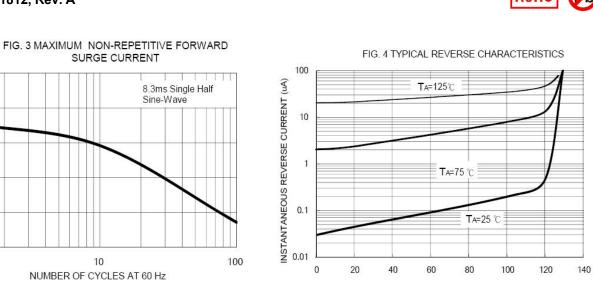
FIG. 2 TYPICAL FORWARD CHARACTERISTIC





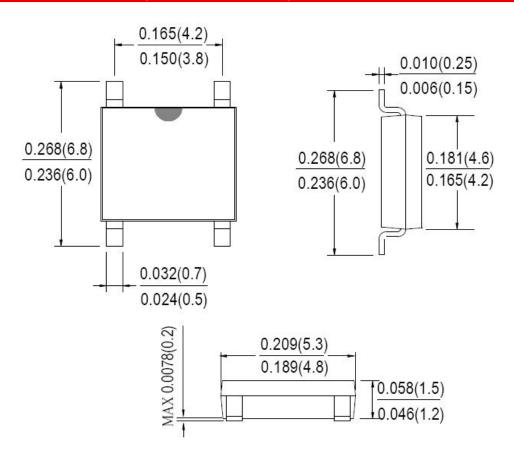
PEAK FORWARD SURGE CURRENT (A) 1 72 02 07 05

1



PERCENT OF RATED PEAK REVERSE VOLYAGE(%)

Mechanical Dimensions ABS(Inches/Millimeters)



China - Germany - Korea - Singapore - United States http://www.smc-diodes.com - sales@ smc-diodes.com -









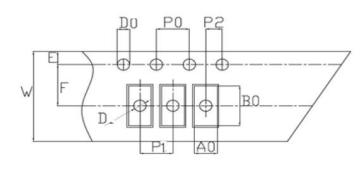


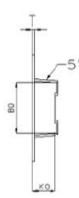
Ordering Information

| Device | Package | Plating | Shipping |
|-----------------------------|---------|---------|----------------|
| ABS2U THRU ABS10U | ABS | Pure Sn | 5000pcs / reel |
| ABS2UTR THRU ABS10UTR | ABS | Pure Sn | 5000pcs / reel |

For information on tape and reel specifications, including part orientation and tape sizes, please refer to our tape and reel packaging specification.

Carrier Tape Specification ABS



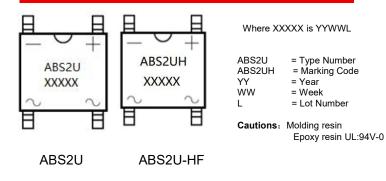


| SYMBOL | Millimeters | | | | |
|--------|-------------|-------|--|--|--|
| STWBOL | Min. | Max. | | | |
| A0 | 5.21 | 5.41 | | | |
| B0 | 7.10 | 7.30 | | | |
| D0 | 1.50 | 1.60 | | | |
| D1 | 1.40 | 1.60 | | | |
| P0 | 3.90 | 4.10 | | | |
| P1 | 7.90 | 8.10 | | | |
| P2 | 1.95 | 2.05 | | | |
| E | 1.65 | 1.85 | | | |
| K0 | 1.55 | 1.75 | | | |
| F | 5.45 | 5.55 | | | |
| W | 11.90 | 12.10 | | | |
| Т | 0.24 | 0.30 | | | |
| 10P0 | 39.80 | 40.20 | | | |

• China - Germany - Korea - Singapore - United States •

• http://www.smc-diodes.com - sales@ smc-diodes.com •

Marking Diagram







DISCLAIMER:

1- The information given herein, including the specifications and dimensions, is subject to change without prior notice to improve product characteristics. Before ordering, purchasers are advised to contact the SMC Diode Solutions sales department for the latest version of the datasheet(s).

2- In cases where extremely high reliability is required (such as use in nuclear power control, aerospace and aviation, traffic equipment, medical equipment, and safety equipment), safety should be ensured by using semiconductor devices that feature assured safety or by means of users' fail-safe precautions or other arrangement.

3- In no event shall SMC Diode Solutions be liable for any damages that may result from an accident or any other cause during operation of the user's units according to the datasheet(s). SMC Diode Solution assumes no responsibility for any intellectual property claims or any other problems that may result from applications of information, products or circuits described in the datasheets.
 4- In no event shall SMC Diode Solutions be liable for any failure in a semiconductor device or any secondary damage resulting from use

at a value exceeding the absolute maximum rating.

5- No license is granted by the datasheet(s) under any patents or other rights of any third party or SMC Diode Solutions.
6- The datasheet(s) may not be reproduced or duplicated, in any form, in whole or part, without the expressed written permission of SMC Diode Solutions.

7- The products (technologies) described in the datasheet(s) are not to be provided to any party whose purpose in their application will hinder maintenance of international peace and safety nor are they to be applied to that purpose by their direct purchasers or any third party. When exporting these products (technologies), the necessary procedures are to be taken in accordance with related laws and regulations..

http://www.smc-diodes.com - sales@ smc-diodes.com -